

LED LIGHTING

Optimal quality

SOL lamp is equipped with integrated LED with very high lighting quality.


Lifetime of the source: about 20,000 hours.

TIMELESS DESIGN

SOL allies simplicity and modernity. She shape of the head gives greater diffusion on the work surface.

COLOURS AND FUNCTIONS

SOL is available in 4 different colours and is equipped with a flexible on top of the arm so that it is easily adjustable in all directions.





→ DIMENSIONS





TECHNICAL FEATURES

Materials

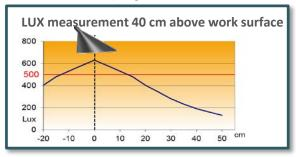
Metal arm with elastomer Head and base in plastic


Source

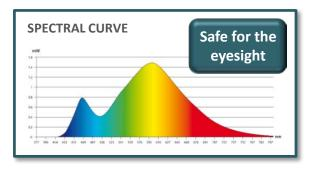
LED built-in*: rated power 4W *cannot be replaced

DRIVER

Removable on plug







SAP no.	Colours	Energy Consumption KW/1000h	Lm	Lm/W	Colour T°	CRI	Source's lifetime	Warran ty	Net weight	EAN code
400077402	Black	5	500	100	3000 K	>80	20000h	2 years	1,1 kg	3595560012794
400077404	White	5	500	100	3000K	>80	20000h	2 years	1,1kg	3595560012800
400077405	Blue	5	500	100	3000 K	>80	20000h	2 years	1,1 kg	3595560012817
400077406	Red	5	500	100	3000K	>80	20000h	2 years	1,1kg	3595560012824

^{*} Consommation moyenne: 1000h/an



